





# **Disclaimer**



The documents, opinions and materials presented in this presentation (the "Document") have been prepared by Pharmaron Beijing Co., Ltd. (康龍化成(北京)新藥技術股份有限公司) (the "Company") for use in presentations by the Company and does not constitute a recommendation regarding the securities of the Company. You fully understand that the Document is being made available on a confidential basis and subject to the following provisions. The contents of this Document have not been reviewed by any regulatory authority in any jurisdiction. The distribution of this Document in certain jurisdictions may be restricted by law, and the recipients into whose possession this Document comes should inform themselves about, and observe such restrictions. By accessing this Document, you are agreeing (i) that you have read and agree to comply with the contents of this notice and disclaimer and (ii) to maintain absolute confidentiality regarding the information disclosed in this Document.

This Document has not been independently verified and is not intended to form the basis of any investment decision. It does not constitute an offer or invitation to sell, or any solicitation of any offer to subscribe for or purchase any securities in any jurisdiction in which the making of such offer, solicitation or sale would be unlawful prior to registration or qualification under the securities laws of such jurisdiction or would not otherwise be in compliance with the laws and regulations of such jurisdiction, and nothing contained herein shall form the basis of any investment decision, contract or commitment whatsoever. This Document contains no information or material which may result in it being deemed (1) to be an advertisement, invitation or document containing an advertisement or invitation falling within the meaning of section 103 of the Securities and Futures Ordinance (Chapter 571 of the Laws of Hong Kong) (the "Securities and Futures Ordinance") or (2) in Hong Kong to have effected an offer to the public without compliance with the laws of Hong Kong, and is subject to material change without notice.

The securities of the Company have not been and will not be registered under the U.S. Securities Act of 1933, as amended (the "U.S. Securities Act"), or under the laws of any state of the United States. This Document does not constitute or form a part of any offer or solicitation to purchase or subscribe for securities in the United States and is not for distribution and may not be distributed, directly or indirectly, in or into the United States (including its territories and possessions, any state of the United States and the District of Columbia). The securities of the Company will not be offered or sold in the United States except pursuant to an exemption from, or in a transaction not subject to the registration requirements of the U.S. Securities Act. There will be no public offer of the Company's securities in the United States.

This Document and the information contained herein as well as information presented orally or otherwise are strictly confidential and must be treated as such. Neither the information contained in this Document nor any copy hereof may be, directly or indirectly, taken or transmitted into or distributed in the United States, Canada, Australia, Japan, PRC, Hong Kong or any other jurisdiction which prohibits the same except in compliance with applicable securities laws. Any failure to comply with this restriction may constitute a violation of U.S. or other jurisdiction's securities laws. Upon request, the recipient will promptly return this Document and any other written information made available in the presentation, without retaining any copies.

This Document does not purport to be comprehensive or to contain all the information that a recipient may need in order to evaluate the Group. No representation, warranty or undertaking, express or implied, is given and, so far as is permitted by law, no responsibility or liability is accepted by any person (for the avoidance of doubt, including but not limited to, the Company and its affiliates, controlling persons, directors, officers, partners, employees, agents, representatives or advisers of any of the foregoing), with respect to the accuracy, reliability, correctness, fairness or completeness of this Document or its contents. The information communicated in this presentation contains certain statements that are or may be forward looking. These statements typically contain words such as "will", "expects", "intends", "plans to" and "anticipates" and words of similar import. These forward-looking statements reflects the current view of the Company with respect to future events are based on a number of assumptions about the Company's operations and factors beyond the Company's control and are subject to significant risks and uncertainties, and, accordingly, actual results may differ materially from these forward-looking statements. In particular, but without limitation, no representation or warranty is given as to the achievement or reasonableness of, and no reliance should be placed on, any assumptions, projections, targets, estimates, forecasts or any forward-looking statements contained in this Document. Each of the Company and its affiliates, controlling persons, directors, officers, partners, employees, agents, representatives or advisers of any of the foregoing assumes no obligation to update or otherwise revise these forward-looking statements for new information, events or circumstances that occur subsequent to such dates. None of the Company and any of its affiliates, controlling persons, directors, officers, partners, employees, agents, representatives or advisers of any of the foregoing shall have

In furnishing this Document, the Company and its affiliates undertake no obligation to provide any additional information or to update this Document or any additional information or to correct any inaccuracies which may become apparent.

# Contents

Performance Overview

Segment Highlights Financial Highlights Future Outlook









#### Solid Growth of Revenue & Profit

RMB5.640 bn revenue, YoY growth of 21.7%

**GPM 36.1%**, up by 1.3 pts

RMB786 mm net profit, YoY growth of 34.3%

RMB932 mm non-IFRS adjusted net profit, YoY growth of 14.7%

Excluding the impact of fair value change of biological assets, non-IFRS adjusted net profit increased by 28.7% YoY

#### **Global Platform & Customers**

400+ new customers, 2,140+ active customers, including all of the TOP 20 global pharmas

As of June 30, 2023, total backlog increased by 15%+ compare to that of **December 31, 2022** 

19,733 employees, including 1,600+ overseas employees. 17,689 scientists & technicians, representing ~90% of total employees

## **Rich Pipeline to Fuel Future Growth**

Discovery projects: 650 drug discovery projects, a YoY increase of ~13%

CMC projects: 29 in validation & commercial, 24 in Ph3, 136 in Ph1/2, 431 in preclinical

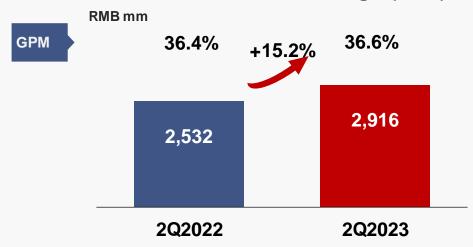
Clinical projects: 912 CRO projects, including 74 in Ph3. 1,400+ SMO projects, CRC team covers ~600 hospitals & clinical trial centers in ~120 cities

CGT projects: 26 release testing projects, including 2 commercial projects. 11 gene therapy CDMO projects, including 2 in Ph3, 7 in Ph1/2, 2 in preclinical

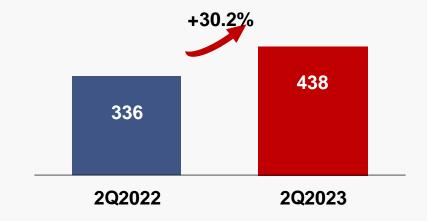
# 2Q2023 Financial Performance



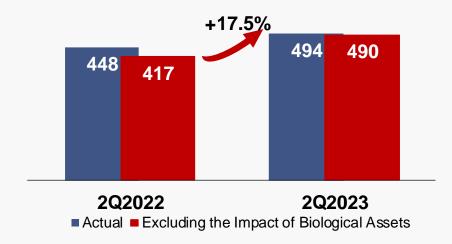
Revenue & Gross Profit Margin (GPM)



Net Profit Attributable to Owners of the Company
RMB mm

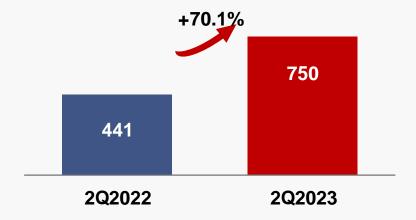


Non-IFRS Adjusted Net Profit Attributable to Owners of the Company RMB mm



Net Cash Flows Generated from Operating Activities

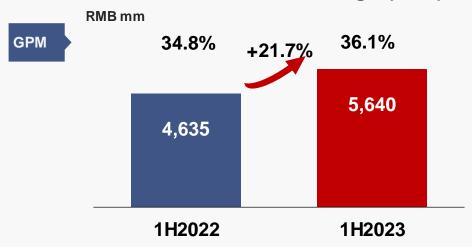
RMB mm



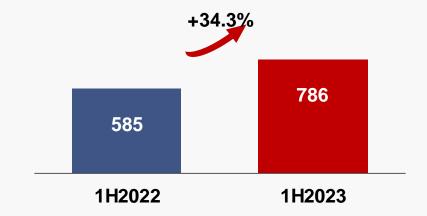
# **1H2023 Financial Performance**



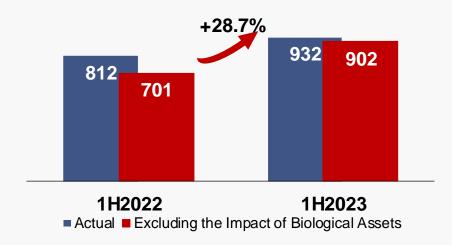
Revenue & Gross Profit Margin (GPM)



Net Profit Attributable to Owners of the Company RMB mm

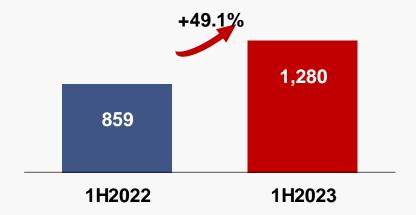


Non-IFRS Adjusted Net Profit Attributable to Owners of the Company RMB mm



Net Cash Flows Generated from Operating Activities

RMB mm

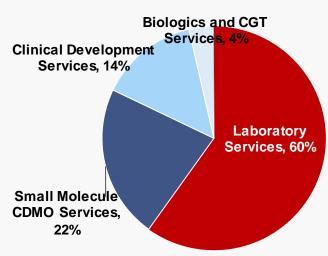


# 1H2023 Strong Resilience of Our Fully Integrated Platform



#### **Segments**

### **Revenue Composition**

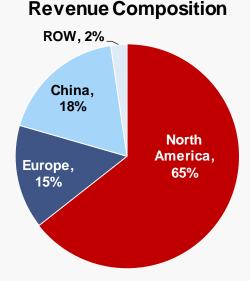


#### **Global Customers**

NA Revenue Grew 20.8%

EU Revenue Grew 36.5%

CN Revenue Grew 18.4%

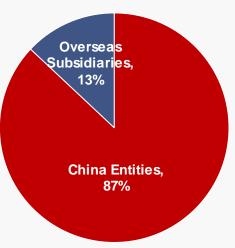


#### China/Overseas Entities

**China Entities** Revenue Grew 21.1%

Overseas Subsidiaries Revenue Grew 26.4%





#### **Diversified Customer Base**

**TOP 20 Pharmas** 

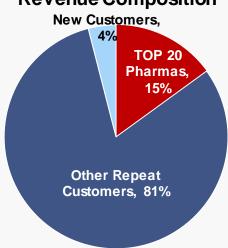
Revenue Grew 27.7%

Other Repeat Customers

Revenue Grew 22.0%

**New Customers** Revenue Contribution 4.0%

## **Revenue Composition**



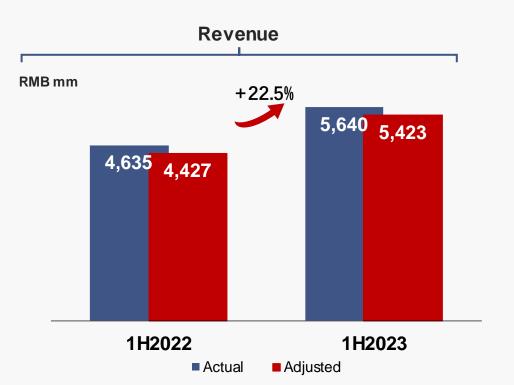


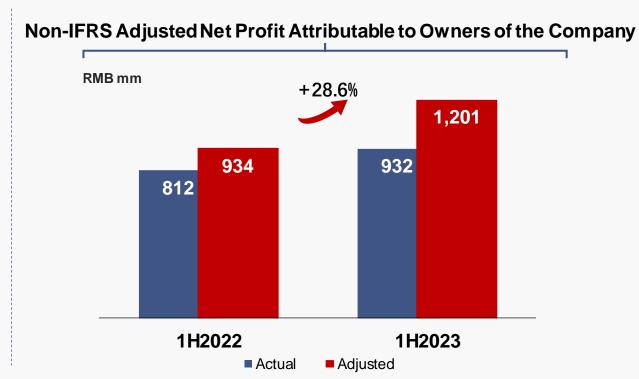
# 1H2023 Strong Non-IFRS Adjusted Net Profit Growth of the Established Segments



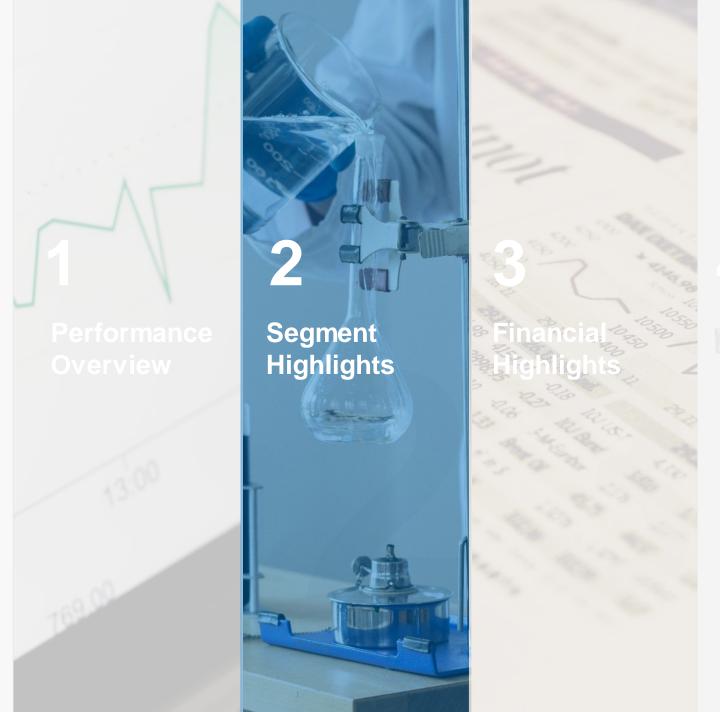
Established Business Segments: excluding impact from Biologics and CGT Services and the addition of overseas small molecule manufacturing capacities, non-IFRS adjusted net profit achieved strong growth

- Since 2021, we began to build Biologics and CGT Services through internal buildup and external acquisitions
- We have acquired manufacturing sites in UK and US in January and July 2022, respectively





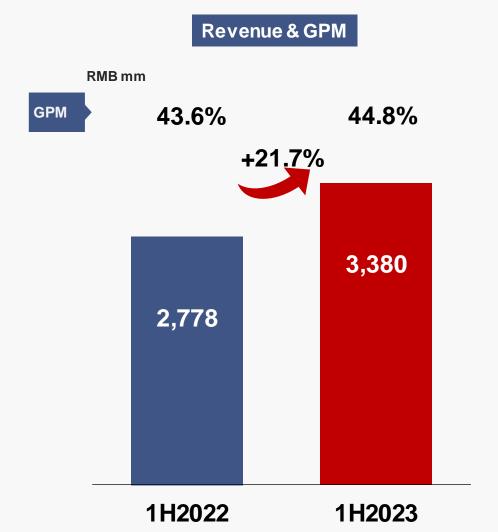














~10% revenue growth of lab chemistry services
World leading lab chemistry team with ~6,200
scientists & technicians in China, UK & US



35%+ revenue growth of bioscience services as a result of the synergies with lab chemistry & transfer of external orders. Bioscience services accounting for 51%+ of the segment revenue



Continued to contribute to the global innovative drug R&D and participated in 650 drug discovery projects, a YoY increase of ~13%

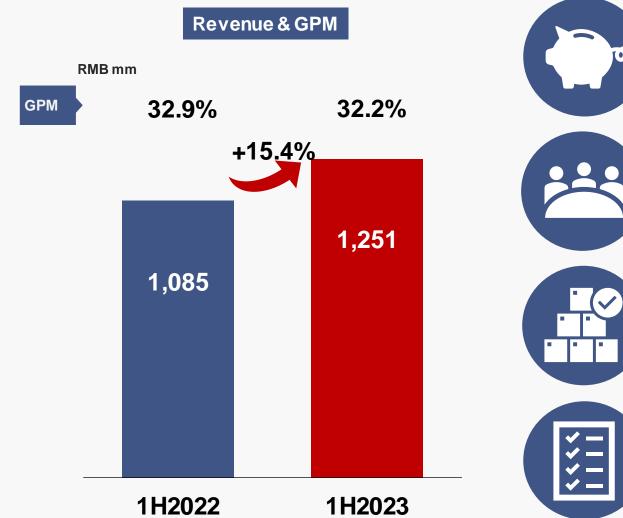


140,000m<sup>2</sup> labs and animal facilities in Ningbo will gradually begin operation in 2H2023

105,000m² labs in Xi'an will gradually begin operation in 2024

# 1H2023 CMC Services Maintained Steady Growth & DP Facility Passed PAI







~75% of CMC services revenue came from the existing customers of lab services

Shaoxing facility began operation in 2022 and were headwinds for the GPM in 1H2023



World leading PD team: 1,100+ process chemists in CN & 180+ process chemists in UK

Global capacities: CN+UK+US provided customers with flexible and efficient integrated solutions



CMC services covered 620 projects, including 29 in validation & commercial, 24 in Ph3, 136 in Ph1/2 & 431 in preclinical

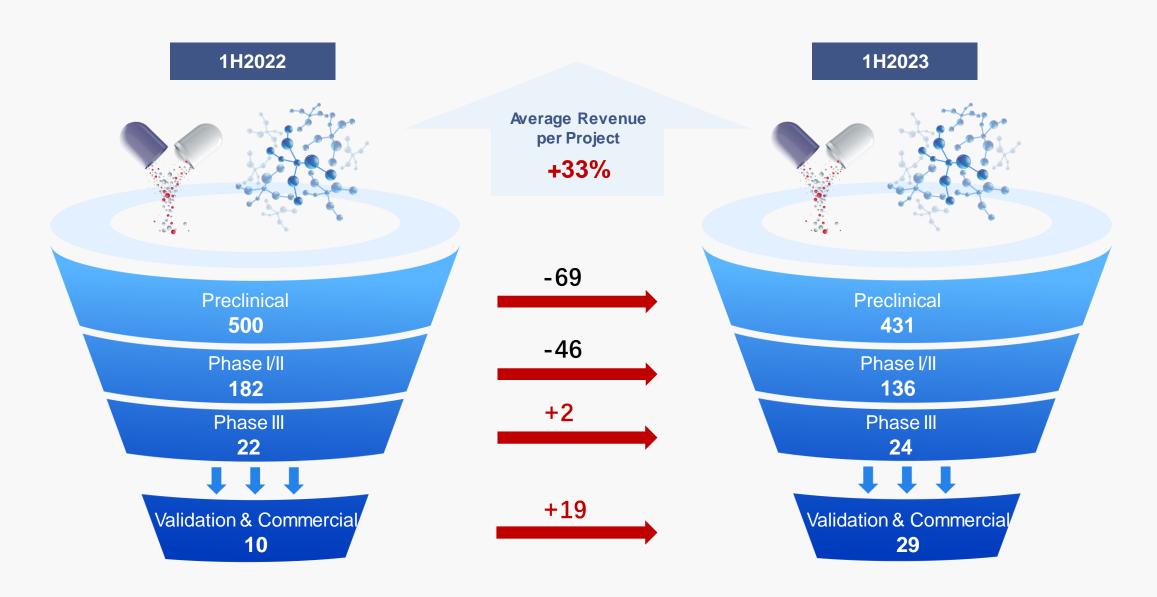


**Drug product manufacturing facility in Ningbo** passed China NMPA new drug PAI & GMP compliance pre-market inspections. The inspected product is expected to be launched in early 2024

# •

# 1H2023 CMC Projects Continued to Advance to Late Stage







# 1H2023 Clinical Development Services Delivered Robust Growth & Margin Expansion







Pharmaron Clinical's consolidation of the integrated clinical service platform has seen remarkable results and GPM significantly improved by 11.9 pts



Integration of CN, UK & US clinical services capabilities to help overseas customers develop their products in CN and help CN customers develop their products overseas

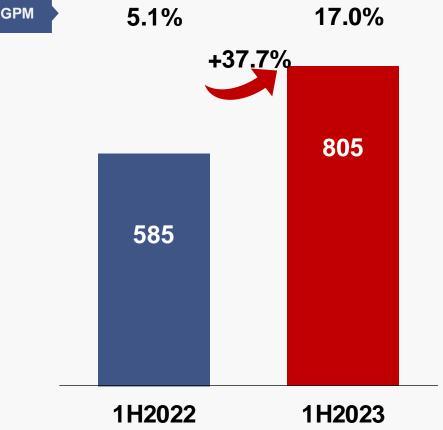


912 clinical CRO projects, including 74 Ph3 clinical trials, 400 Ph1/2 clinical trials & 438 other clinical trials



1,400+ SMO projects

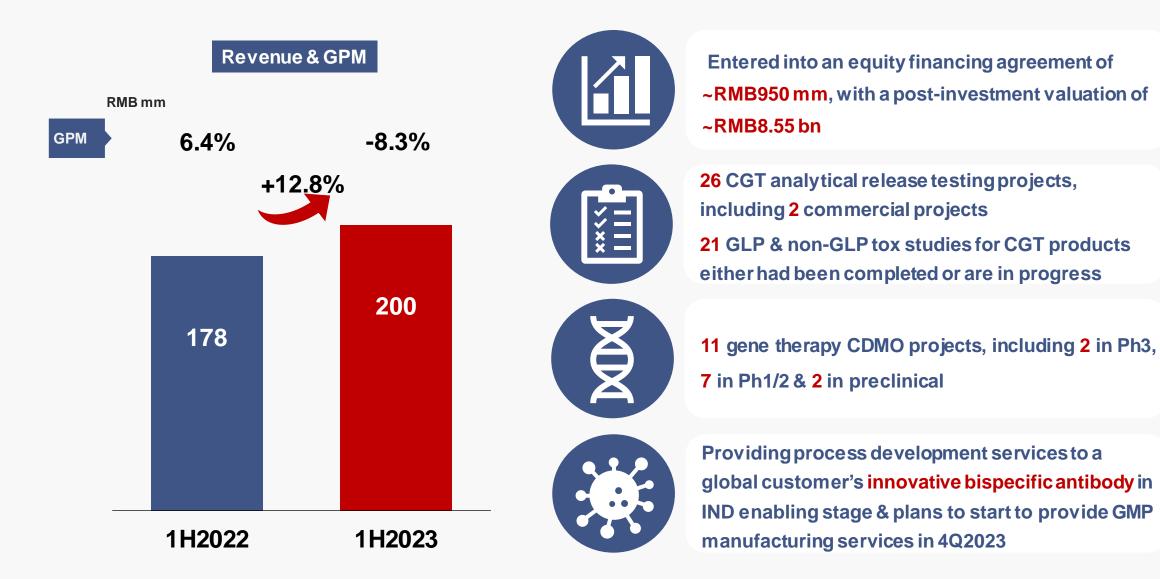
CRC team covers ~600 hospitals & clinical trial centers in ~120 cities





# 1H2023 Pharmaron Biologics' Growing Pipeline & Valuation of ~RMB8.55 bn





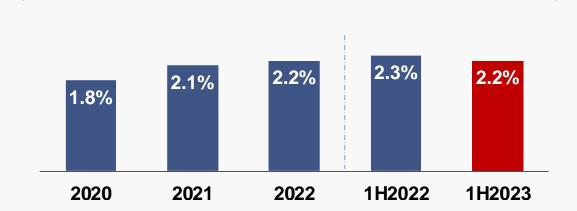








#### Selling and Distribution Expenses as % of Total Revenue



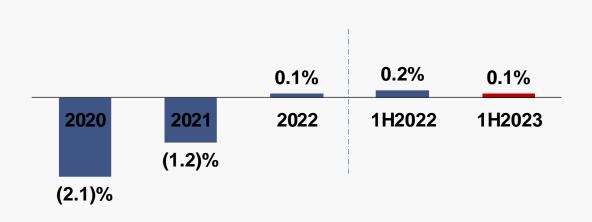
R&D Costs as % of Total Revenue



#### Administrative Expenses as % of Total Revenue (1)



Net Finance Costs as % of Total Revenue (2)



- 1. Excluding share-based compensation expenses recognized in administrative expenses
- 2. Net finance costs including interest expenses on bank borrowings and lease liabilities, interest income and bank wealth management products related gains or losses



# 1H2023 Non-IFRS Adjusted Net Profit Attributable to Owners of the Company



RMB mm	1H2022	1H2023
Profit attributable to owners of the Company	585	786
Add:		
Share-based compensation expenses	43	110
Convertible Bonds related losses	66	57
Foreign exchange related losses/ (gains)	32	(4)
Realized and unrealized losses/ (gains) from equity investments	86	(17)
Non-IFRS adjusted net profit attributable to owners of the Company	812	932











The pursuit of health and longevity is eternal, and the global pharmaceutical markets will continue to develop



Fully integrated service platforms can meet the needs of different kinds of customers, improving efficiency, reducing cost and providing flexibility



We aim to double our revenue by 2025. Profit will grow faster than revenue as a result of economies of scale and improved efficiencies

